











Our most compact articulated wheel loaders are designed to deliver power and versatility



BUILDING WITH YOU



Features of V1-1A/V2-3B



Choose from low and high speed modes to tackle jobs.




Prevents from accidental operations.

Page 10 -



Page 13 —



Reliable YANMAR engine designed to deliver powerful output and fuel efficiency

YANMAR Engine

Equipped with legendary YANMAR TNV engines. They guarantee high quality, power and efficiency thanks to advanced technologies.

V1-1A Model 3TNV70-MKAH Output (Gross) 12.5kW

V2-3B Model 3TNV82A-QKAH Output (Gross) 17.3kW



High Performance Engine

High performance engines provide a powerful boost for tough works.



Clean and Low-Noise

Ultra-low noise design, friendly to people and the environment.

V1-1A



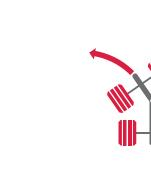
V1-1A is designed for tight job sites. The narrow machine width allows it to fit through narrow passages.

Compact and multi-purpose



Center Joint Oscillation

±8° center joint oscillation provides excellent stability and performance on uneven ground. It helps to reduce operator fatigue.



Articulated Steering

An articulated steering achieves tight turning radius with its 40° steering angle. It also enables the rear tires to follow the path of front tires when turning, for a great maneuverability in narrow spaces.



Dumping Clearance and Reach

V1-1A gets more loading and unloading job done thanks to its great dumping height and operating load.







V1-1A V2-3B

Comfortable operator space











1 Travel Speed Modes

Choose the suitable speed for your job application from low and high speed modes.



Lockable Operating Lever

0

Operating lever is easy to use. It can be locked to prevent from accidental operations.



Forward / Reverse Pedal (no-clutch)

The forward and reverse gear can be easily switched by pedal. It comes with safety lock to avoid accidents.

Easy maintenance and enhanced safety



0 Wide-Open Engine Bonnet

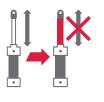
A wide opening enables easy access to daily maintenance.



Operating Seat


0

Adjustable seat to fit operator's body and posture.



Cylinder Safety Lock

The boom can be locked when raised, allowing for safe inspections and maintenance.





Machine width 1400mm Operating weight 1940kg Dumping clearance







Operating Load

Compact and powerful



Traction and Breakout Force

V2-3B is equipped with a powerful 17.3kW engine. It delivers high output for traction and breakout force.



Articulated Steering

An articulated steering achieves tight turning radius with its 42° steering angle. It also enables the rear tires to follow the path of front tires when turning, for a great maneuverability in narrow spaces.

Minimum turning radius (at outermost)





Automatic Leveler

Place the bucket evenly on the ground with one push of a lever. Boost productivity by transitioning seamlessly from dumping to scooping.



Center Joint Oscillation

±8° center joint oscillation provides excellent stability and performance on uneven ground. It helps to reduce operator fatigue.

Comfortable operator space





1 Automatic Speed Mode

Step on the pedal and the wheel loader accelerates smoothly and changes gears automatically.



Low Speed Mode

0

ß

8

The speed can be limited to 8km/h by switching on the low speed mode. This feature is convenient for jobs in restricted areas.



Power Steering

0

Reduces the effort of operator to turn the steering wheel. It helps to decrease operator fatigue.





Lockable Operating Lever

Operating lever is easy to use. It can be locked to prevent from accidental operations.

Forward / Reverse Lever (no-clutch)

The forward and reverse gear can be easily switched by lever. It comes with safety lock to avoid accidents.



Inching pedal

6

The inching pedal is used to distribute engine output between driving power and working hydraulics. It enables you to fine tune the hydraulic performance and increase productivity.



Parking Brake Pedal

The parking brake ensures secure

parking. Step on the pedal to activate

the parking mode. Lightly press the

pedal and pull the release lever to

deactivate the parking mode.

Ø

Reclining and Sliding Seat

Adjustable seat to fit operator's body and posture.



Walk-through

0

A walk-through enables operator to get on and off the machine from both sides. It is highly efficient when operating right next to obstacles.

Enhanced safety





1 Iron Cast Counterweight

The rear of the wheel loader is firmly guarded by a large iron cast counterweight. It also acts as a great balance for lifting job applications.



Reverse Light and Backup Alarm

Both features are automatically activated when reversing. Ensures maximum safety at the job sites.

0



Headlights and Turn Signal Lights

3

Headlights and sidelights integrated into turning signal lights ensure safe travel at night.

Easy maintenance



O Wide-Open Engine Bonnet

A wide opening enables easy access to daily maintenance.



Drive Unit


6

Floor cover is easily removed to access drive unit for easy inspection and maintenance.



Cylinder Safety Lock

The boom can be locked when raised, allowing for safe inspections and maintenance.



Selection of optional equipment

Configuration for Agriculture Application (V2-3B only)

This configuration comes with zinc plated bucket and wheel rims. Zinc plate prevents them from rusting.



Zinc Plated Bucket





Mechanical Quick Coupler (Optional)

Quick coupler makes it easier and quicker than ever to change buckets and other attachments. It saves time so operator can focus job in hand.



P.T.O. Hydraulic Line (V2-3B only)

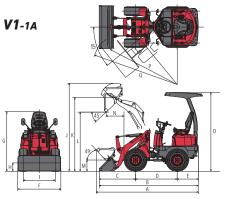
Powerful hydraulic P.T.O. line is available as an option. Enables easy, fast and intuitive control of various attachments.

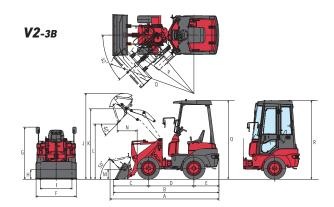


Radiator Dust Guard (V2-3B only)

The dust guard stops from external substances going into the radiator. It reduces cleaning time of radiator.

• Dimensions





Unit:mm (in.)

	А	В	С	D	E	F	G	Н	I	J	К	L	Μ	N	0	Р	Q	R
V1-1A	2920 (115.0)	2870 (113.0)	1060 (41.7)	1200 (47.2)	610 (24.0)	1245 (49.0)	1590 (62.6)	210 (8.3)	920 (36.2)	2540 (100.0)	2115 (83.3)	1715 (67.5)	255 (10.0)	535 (21.1)	2275 (89.6)	2140 (84.3)	2560 (100.8)	-
V2-3B	3680 (144.9)	3620 (142.5)	1215 (47.8)	1550 (61.0)	855 (33.7)	1400 (55.1)	1790 (70.5)	250 (9.8)	1080 (42.5)	2990 (117.7)	2380 (93.7)	1865 (73.4)	300 (11.8)	685 (27.0)	2520 (99.2)	2600 (102.4)	3000 (118.1)	2520 (99.2)

Specifications

opecification							
MODEL				V1-1A	V2-3B		
TYPE				Canopy	Canopy		
WEIGHT	Operating weight		kg (lbs.)	1110 (2447)	1940 (4278)		
BUCKET	Capacity, standard		cu.m (cu.ft)	0.16 (5.7)	0.3 (10.6)		
	Туре			Water-cooled 3-cylinder diesel engine	Water-cooled 3-cylinder diesel engine		
	Model			3TNV70-MKAH	3TNV82A-QKAH		
ENGINE	Data la sura	Gross	kW (HP) / rpm	12.5 (16.8) / 2600	17.3 (23.2) / 2300		
	Rated output	Net	kW (HP) / rpm	12.4 (16.6) / 2600	16.9 (22.7) / 2300		
	Displacement		cu.cm (cu.in.)	854 (52.1)	1330 (81.2)		
	Operating load		kN (lbs.)	2.6 (595)	4.9 (1102.3)		
	Lifting capacity	at Low end	kN (lbs.)	7.7 (1731.0)	14.7 (3304.6)		
	Linting capacity	at Max reach	kN (lbs.)	4.2 (994.2)	12.7 (2855.0)		
	Tipping load	Straight	kN (lbs.)	6.5 (1461.2)	15.0 (3372.1)		
PERFORMANCE		Full turn	kN (lbs.)	5.3 (1191.4)	12.7 (2855.0)		
	Breakout force		kN (lbs.)	8.0 (1798.4)	15.2 (3417.1)		
	Dumping clearance		mm (in.)	1715 (67.5)	1865 (73.4)		
	Min. ground clearance		mm (in.)	210 (8.3)	250 (9.8)		
	Min. turning radius, at c	outermost	mm (in.)	2560 (100.8)	3000 (118.1)		
	Max. travel speed, high	/ low	km/h (mph)	10 (6.2) / 6.1 (3.8)	15.0 (9.3) / 8.0 (5.0)		
	Battery voltage, 5 hrs ra	te capacity	V - Ah	12 - 36	12 - 36		
LECTRONIC	Generator capacity		V - A	12 - 40	12 - 55		
HYDRAULIC	Pump displacement		cu.cm / rev (cu.in. / rev)	0 to 14.4 (0 to 0.88)	0 to 28 (0 to 1.71)		
YSTEM	Relief valve set pressure	e, high / low	MPa (PSI)	20.6 (2987.8) / 0.2 (29.0)	37.5 (5438) / 2.5 (363)		
	Max. P.T.O. output		L/min (gpm)	15.6 (4.12)	32.4 (8.55)		
	Туре			Articulated steering	Articulated steering		
TEERING SYSTEM	Articulation angle		degrees	40	42		
DRIVE SYSTEM	Туре			4-wheel drive	4-wheel drive		
	Oscilation angle		degrees	± 8	± 8		
	Tires			10 / 70 - 12 - 4PR	10 - 16.5 - 6PR		
RANSMISSION	Туре			Automatic hydrostatic	Automatic hydrostatic		
	Туре			Fully enclosed, wet, multiple disc	Fully enclosed, wet, multiple disc		
BRAKES	Operation method			Mechanical	Mechanical		
RANSPORT DIMENSIONS	$L \times W \times H$		mm (in.)	2870 × 1245 × 2275 (113 × 49 × 90)	3620 × 1400 × 2520 (142.5 × 55.1 × 99.2)		
TANK CAPACITY	Fuel tank		L (gal)	15.7 (4.15)	25 (6.60)		
	Engine oil		L (gal)	3.3 (0.87)	3.6 (0.95)		
	Hydraulic oil, tank / oth	er parts	L (gal)	12.5 (3.30) / 4.5 (1.19)	23 (6.07) / 5 (1.32)		
	Coolant, radiator	•	L (gal)	3 (0.79)	4.1 (1.08)		
	Axle, front / rear		L (gal)	2.3 (0.61) / 2.3 (0.61)	3.5 (0.92) / 4.0 (1.05)		

All data are subject to change without notice. Note that the standard equipment may vary. Consult your YANMAR dealer for confirmation.



YANMAR COMPACT EQUIPMENT



yanmar.com